

Datasheet







PRELIMINARY

ROBLITZ® Highbay SE series is highly efficient and reliable LED highbay. With very high system efficacy up to 130 lm/W thanks to the state-of-the-art LED technology. It offers flexible options in optics, powers, control, accessories and mounting methods. ROBLITZ® Highbay SE series provides safe, appropriate and secure lighting experience in any industrial application and it is the first choice for any new or retrofit installations.

Benefits

Flexible options

- Four wattage ranges
- Narrow and wide beam angles
- Color temperature from 4000K to 5700K

Robust and reliable

- Nichia middle power LED
- 50.000hrs lifetime
- IP65, IK08 rated

Safe and efficient

- Backup hook reserved for safety chain/cable
- Eye safety according to IEC
- Instant ON/OFF
- CRI80 for better color representation
- High system efficacy of 130 lm/W
- DALI dimming version available on request

Versatile application

- Multiple mounting methods
- Sockets reserved for accessories like sensor, reflector, bracket, etc
- Compact and easy installation

Applications

- Workshops, assembly lines
- Storages, logistics
- Industrial and commercial halls
- Public areas (airports, stations, stadiums)
- Auxiliary rooms, car parks

Technical Data

Optical Specificati	ons			
	85W	115W	160W	220W
Luminous Flux	11000 lm	15000 lm	20000 lm	28600 lm
Efficacy	130 lm/W			
CCT	4000K, *5000K, 5700K, *6500K			
CRI	>80			
SDCM	4			
Beam Angle	60°, 90°			

Electrical and Mechanical Specifications						
Input Voltag	je	220-240V AC 50/60Hz				
Power Consumption		85W	115W	160W	220W	
Power Factor		>0.95				
Surge Protection		Line-to-line 1.5KV, line-to-ground 3KV				
Dimensions	Diameter	299mm	299mm	399mm	399mm	
	Height	138mm	138mm	159mm	159mm	
Weight		TBD				
Cover Lens		Clear PC cover				
Housing		Die-cast housing, grey	/			

System Specifications				
Power	AC line			
Dimmable	ON/OFF, *DALI			
Installation	Surface and suspended mounting			
Operating Temperature	-30°C to +45°C			
Storage Temperature	-35°C to +85°C			
Environment	Outdoor (IP65, IK08)			
Lumen Maintenance	TBD			
Safety Approval	Electrical Protection Class I, CCC			

Items with * are non-standard items and are available on request. Specification is subject to change due to continuous improvement.

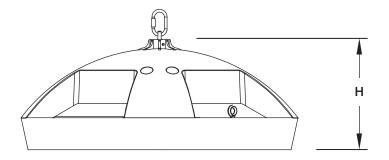
Due to the special conditions of manufacturing process of LED, the typical data of technical parameters can only reflect statistical figures and do not necessarily correspond to the actual parameters of each single product which could differ from typical data.

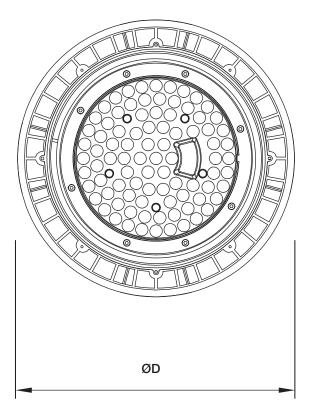
 $\label{thm:condition} \text{Exceeding maximum ratings for operation voltage will cause hazardous overload and will likely destroy the LED module. }$

Exceeding maximum ratings for operation and storage temperature will reduce expected life time or destroy the LED module.

09/16 V0.1 Preliminary · Specifications are subject to change without notice. Errors and omission excepted, always make sure to use the most recent release.

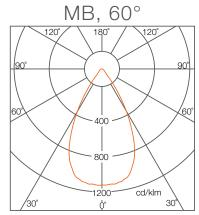
Dimensions



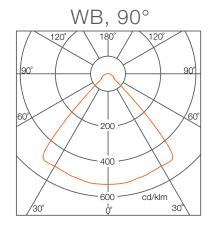


Dimensions				
	85W	115W	160W	220W
ØD	299mm	299mm	399mm	399mm
Н	138mm	138mm	159mm	159mm

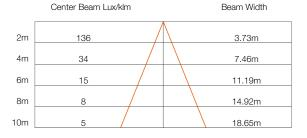
Photometrics Light Distribution Curve



Illuminance at a distance



	Center Beam Lux/ki	m	Beam Width
2m	284		2.14m
4m	71		4.29m
6m	32		6.43m
8m	18		8.58m
10m	11 /	/	10.72m



■ Spread: 56.4°
For feet multiply by 3.28 For fc divide by 10.7

For feet multiply by 3.28

Spread: 86.0°
 For fc divide by 10.7

Due to the manufacturing processes of LED, the polar candela distribution and distance luminaries only reflect statistical figures and do not necessarily correspond to the actual parameters of individual product that may differ from the typical values.

ROBLITZ® Highbay SE Ordering Codes

Fixture					
Short Text	Power	Dimension	CCT	Beam Angle	
ROBLITZ HB SE S A840MB VS1 OSRAM	85W	S	4000K	60°	
ROBLITZ HB SE S A840WB VS1 OSRAM	85W	S	4000K	90°	
ROBLITZ HB SE S A857MB VS1 OSRAM	85W	S	5700K	60°	
ROBLITZ HB SE S A857WB VS1 OSRAM	85W	S	5700K	90°	
ROBLITZ HB SE S B840MB VS1 OSRAM	115W	S	4000K	60°	
ROBLITZ HB SE S B840WB VS1 OSRAM	115W	S	4000K	90°	
ROBLITZ HB SE S B857MB VS1 OSRAM	115W	S	5700K	60°	
ROBLITZ HB SE S B857WB VS1 OSRAM	115W	S	5700K	90°	
ROBLITZ HB SE L A840MB VS1 OSRAM	160W	L	4000K	60°	
ROBLITZ HB SE L A840WB VS1 OSRAM	160W	L	4000K	90°	
ROBLITZ HB SE L A857MB VS1 OSRAM	160W	L	5700K	60°	
ROBLITZ HB SE L A857WB VS1 OSRAM	160W	L	5700K	90°	
ROBLITZ HB SE L B840MB VS1 OSRAM	220W	L	4000K	60°	
ROBLITZ HB SE L B840WB VS1 OSRAM	220W	L	4000K	90°	
ROBLITZ HB SE L B857MB VS1 OSRAM	220W	L	5700K	60°	
ROBLITZ HB SE L B857WB VS1 OSRAM	220W	L	5700K	90°	